RC4WD Trail Finder 2 SWB

1/10 Scale 4x4 Chassis Kit



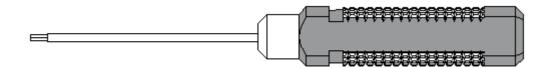




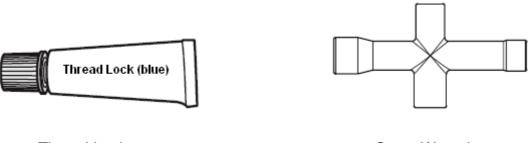




Recommended Tools

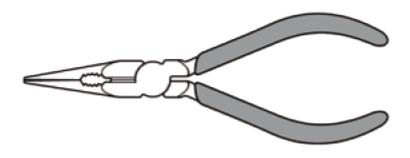


Hex Drivers (1.5mm, 2mm, 2.5mm)



Thread Lock

Cross Wrench



Long Nose Pliers

Tips for Assembly

Use good quality hex drivers to avoid stripping screw heads.

Use thread lock when putting metal screws into metal parts.

Note: Steps marked with an asterisk (*) require thread lock.

Use thread lock sparingly.

Do not over tighten screws otherwise you may strip the thread.





RC4WD Limited Warranty

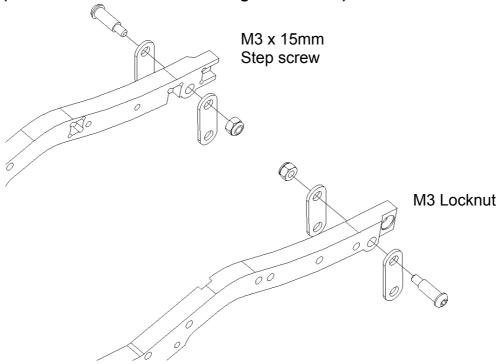
All RC4WD products are warranted to be free of defects in materials and workmanship when new. Our limited warranty does not cover damages due to normal wear and tear, user error of assembly or installation, user modifications, user's failure to perform routine maintenance, addition of aftermarket parts or option parts. This warranty lasts 30 days after arrival for original purchaser. In the event of a defect under this warranty, RC4WD will, at our discretion, replace the product, provided our inspection indicates that an original defect exists. RC4WD reserves the right to replace any product which is no longer available with a product of comparable value and function. If RC4WD determines the repair is not covered under warranty guidelines, we will contact you to discuss your options. If you have any questions, please contact us via email at support@rc4wd.com.



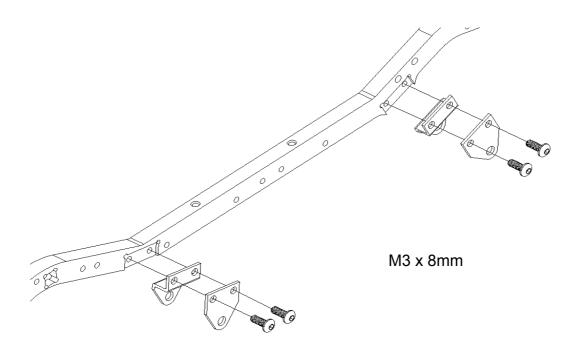


All of the hardware should be taken from Hardware Bag H/TF2 SWB.

1 Step 1,2 & 3 need to be performed on both frame rails (Parts can be found in Parts Bag J/TF2 SWB.)



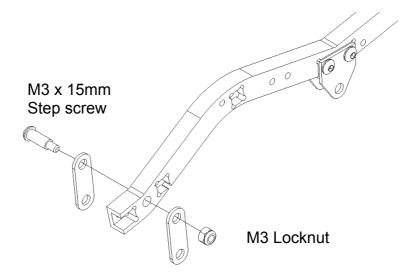
2 * (Parts can be found in Parts Bag J/TF2 SWB.)

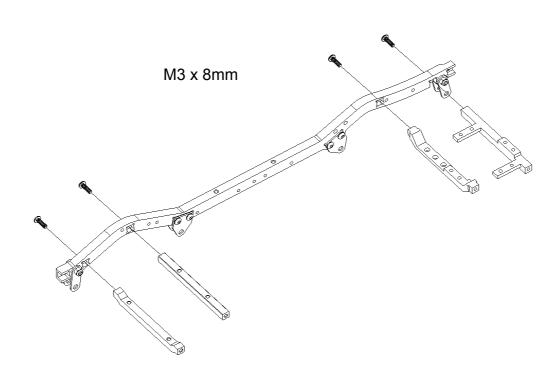




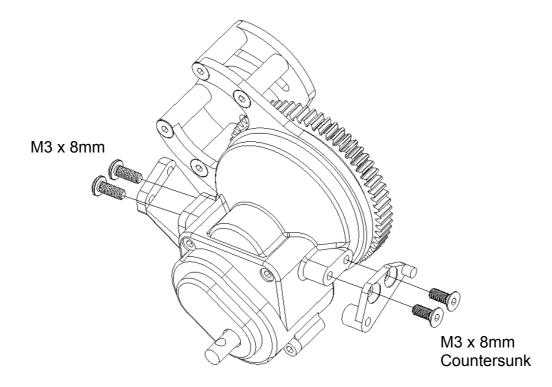


3 (Parts can be found in Parts Bag J/TF2 SWB.)

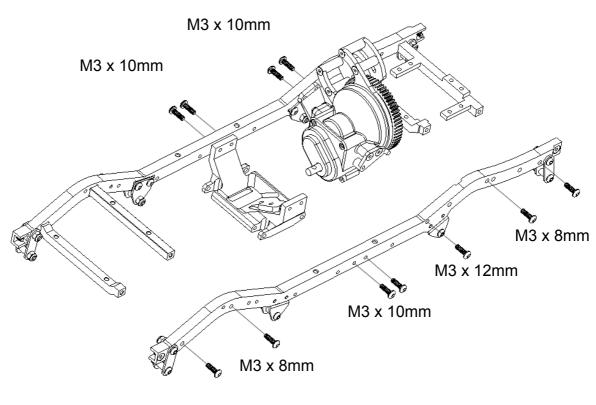








6 *

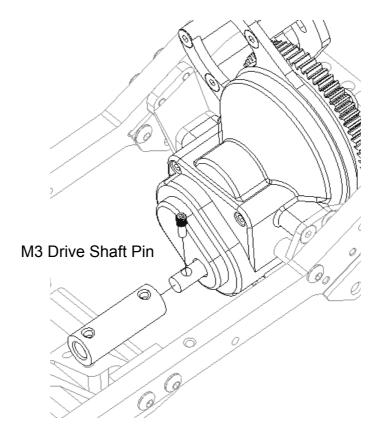




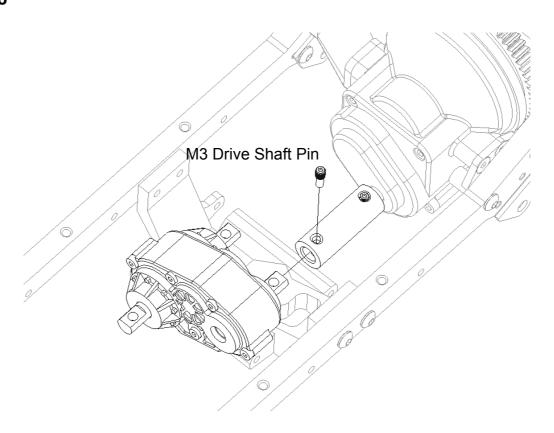
3

RC4WD TF2 SWB

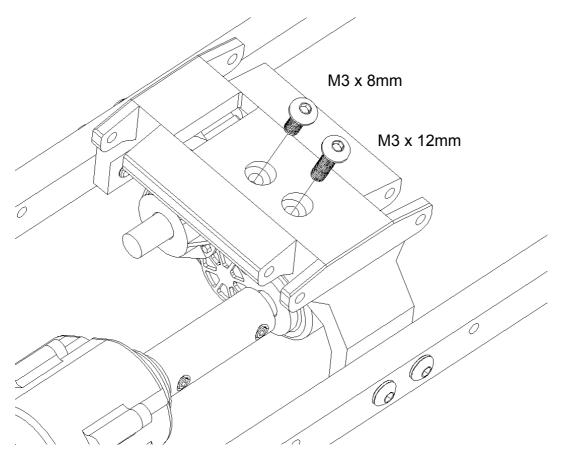
rc4wd.com

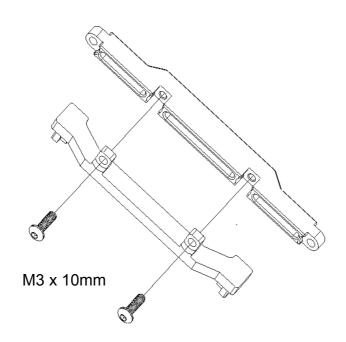


8

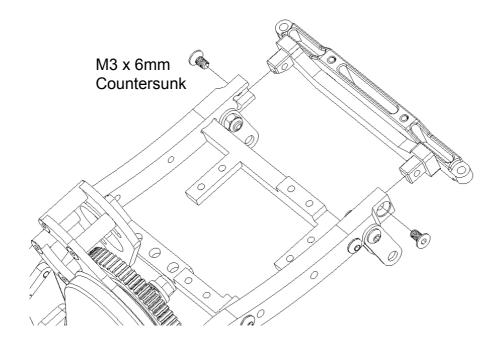


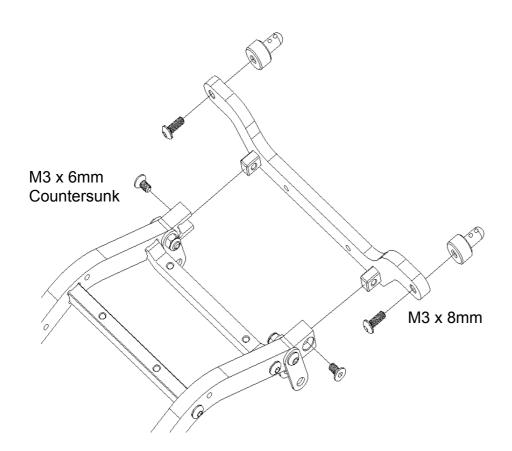








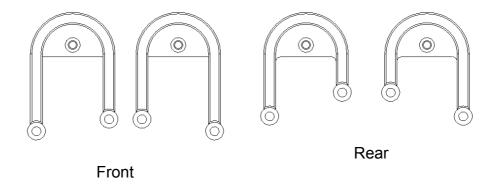




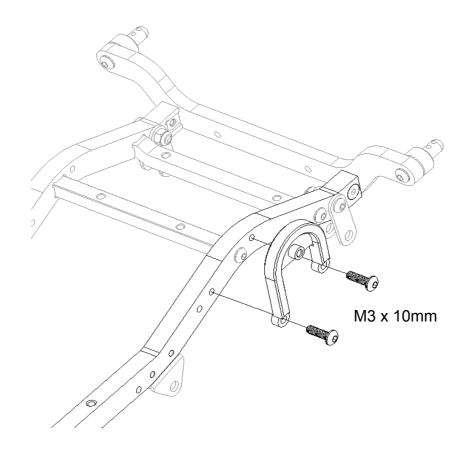








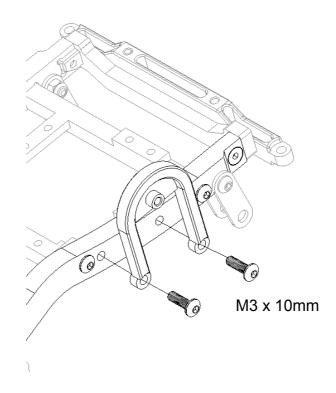
14 * Rear





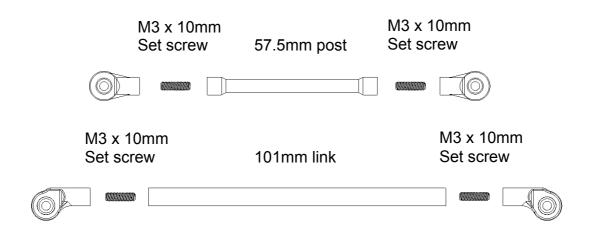


15 * Front



16 Steering Links

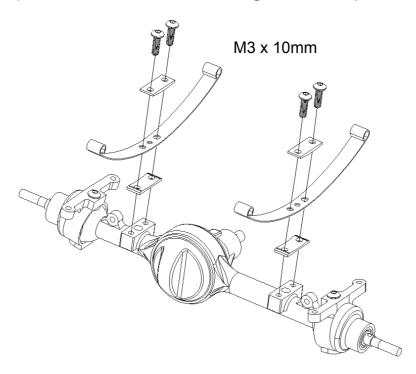
(Links can be found in Parts Bag J/TF2 SWB.) (Rod Ends can be found in Parts Bag K/TF2 SWB.)



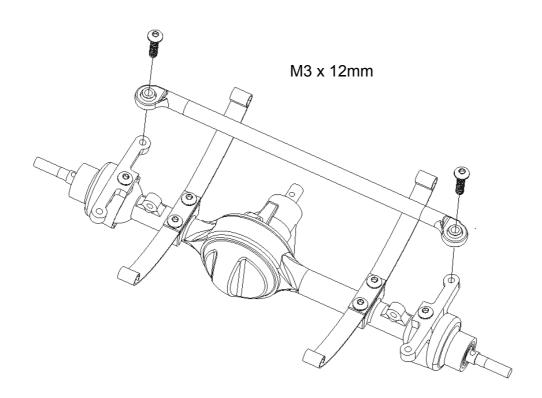




17 * (Parts can be found in Parts Bag J/TF2 SWB.)

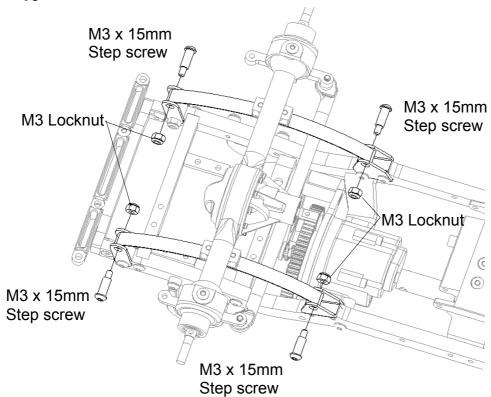


18 *

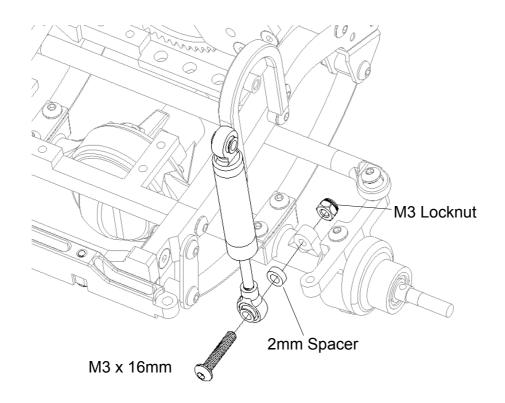






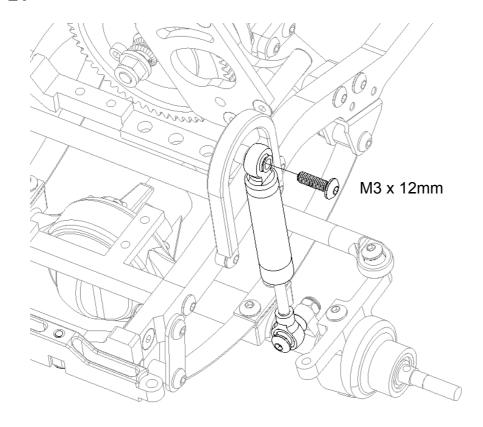


20 Attach Shocks to both sides of the chassis

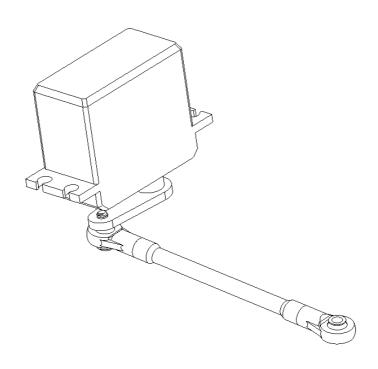






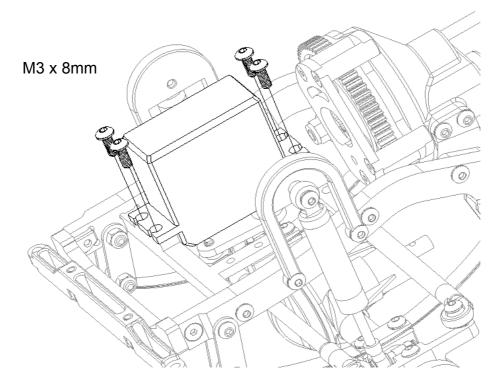


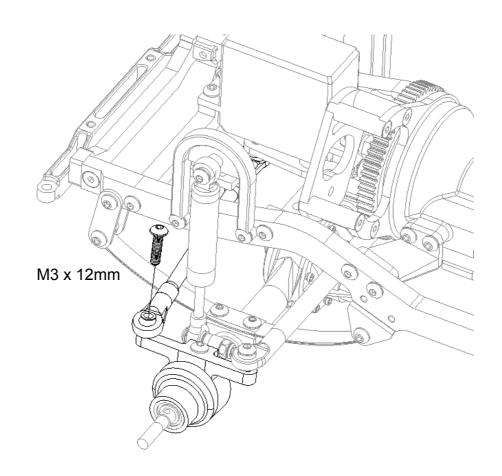
22 Note: Servo and Servo Arm are not included in the kit







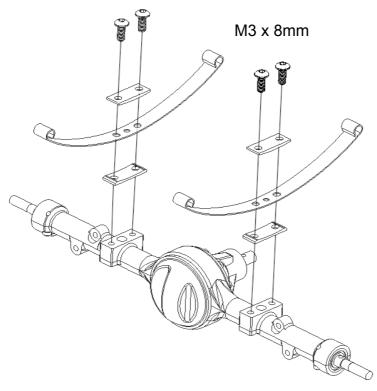


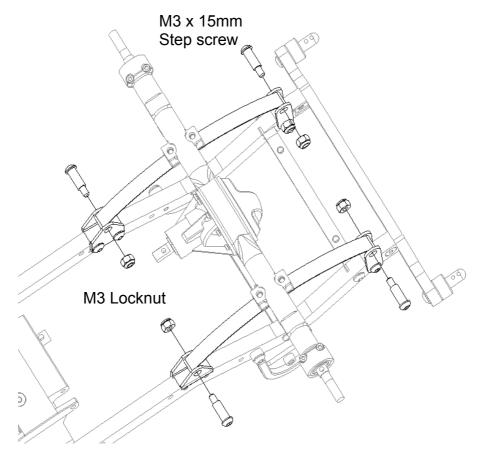






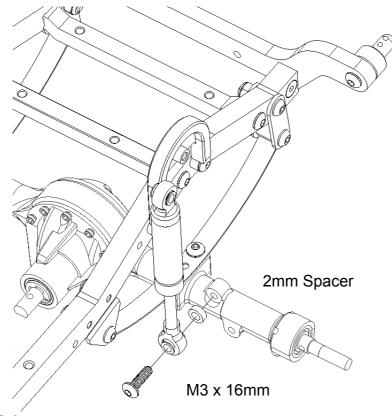
25 * (Parts can be found in Parts Bag J/TF2 SWB.)

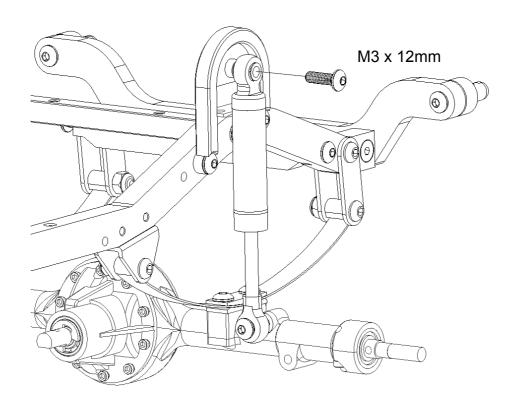


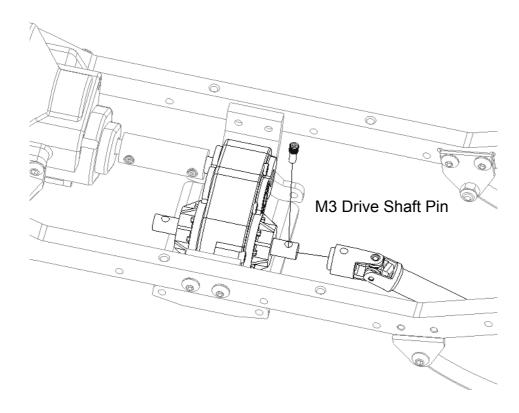


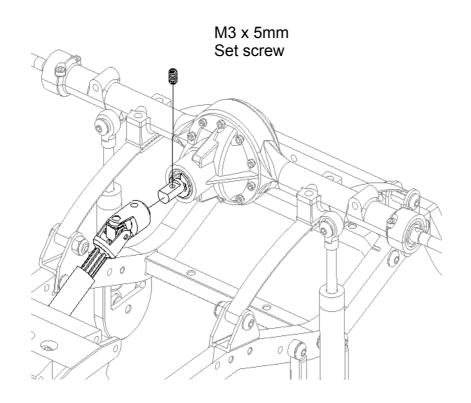


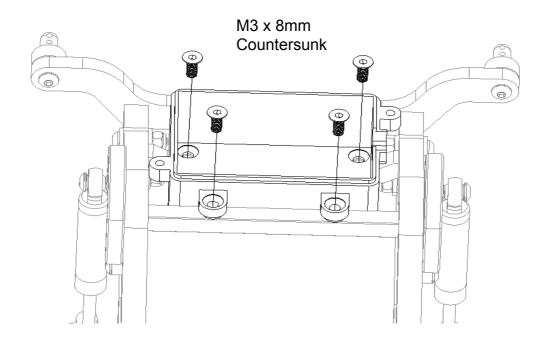
27 *

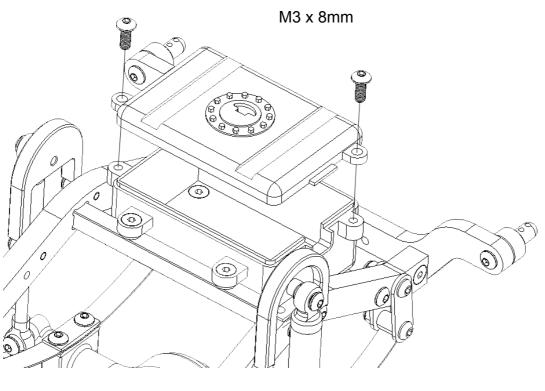






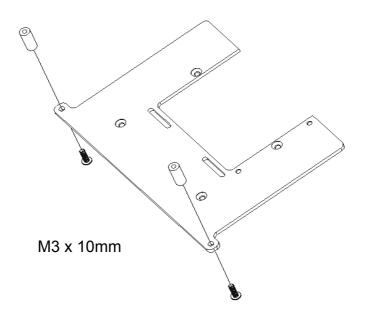


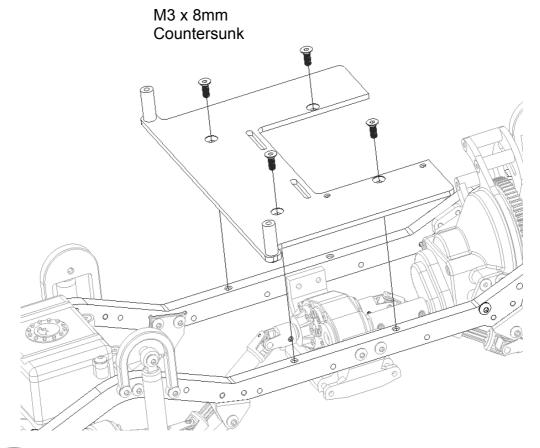




16

RC4WD TF2 SWB

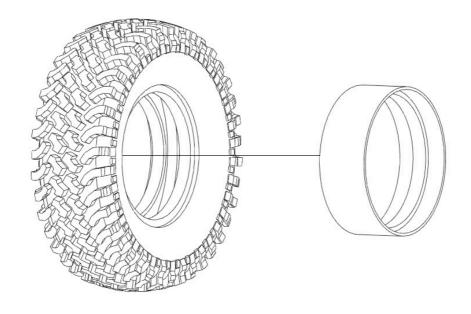


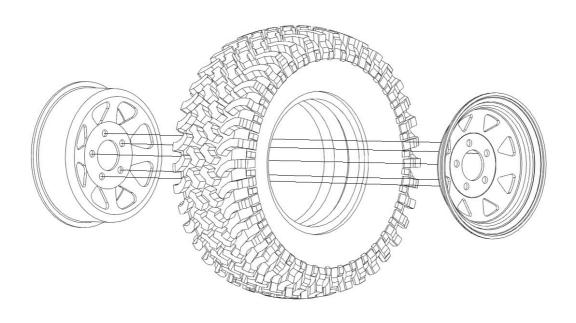




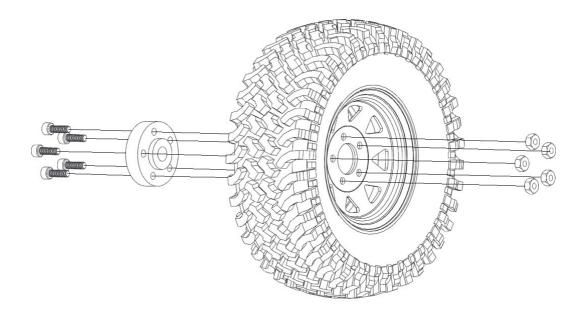


35 Assemble all 4 wheels are tires





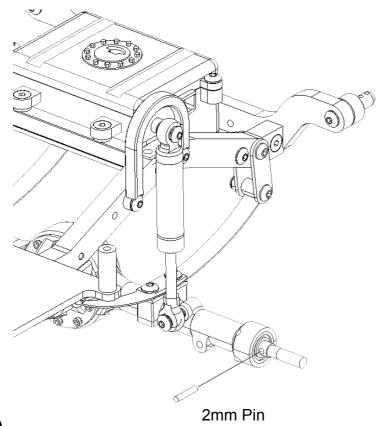


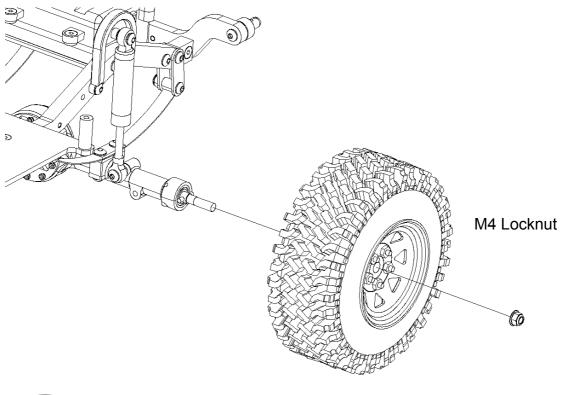




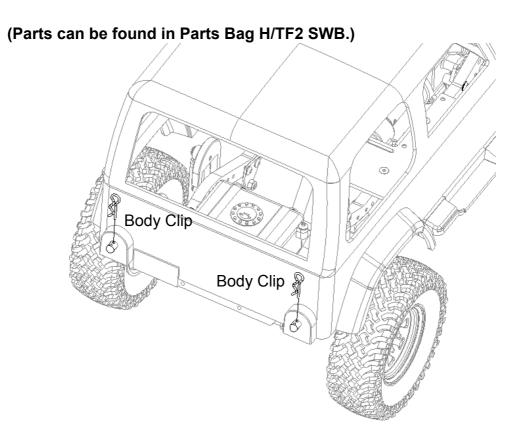


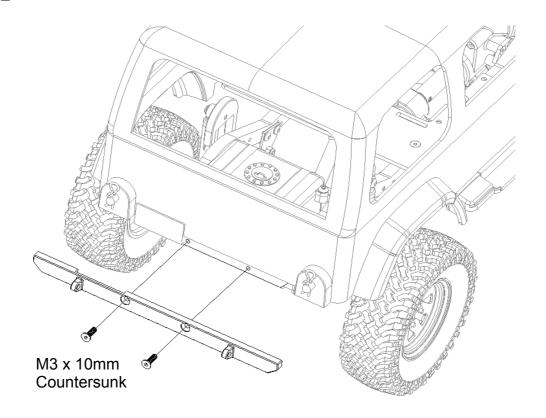
39 Install all 4 wheels







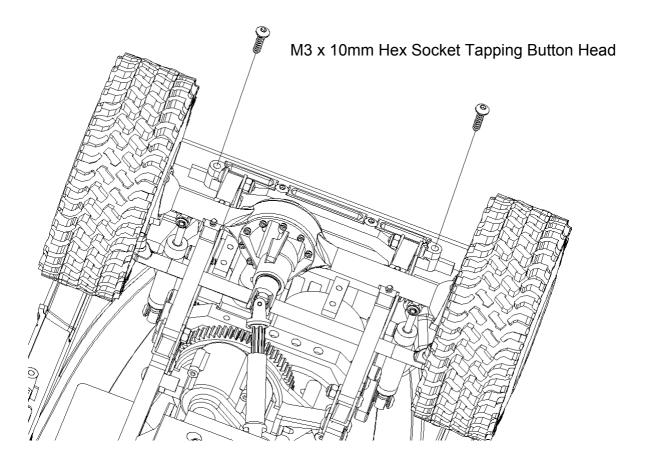








TRAILFINDER =







Spare Parts

Z-C0042 Z-S1041 Z-S1047 Z-S1048 Z-S1049 Z-S1050 Z-S1051 Z-S1051 Z-S1052 Z-S1052 Z-S1042 Z-S1054 Z-D0045 Z-U0027 Z-S0592 Z-U0028	TF 2 Short WB Chassis Set R3 Tranny Mounts for Trail Finder 2 Short WB TF 2 Short WB Rear Body Mount for Tamiya Jeep Body Set Soft Steel Leaf Spring for Trail Finder 2 Short WB TF 2 Short WB Front Body Mount for Tamiya Jeep Body Set Metal Drive Coupling for Trail Finder 2 Short WB Front Shock Hoops for Trail Finder 2 Short WB Rear Shock Hoops for Trail Finder 2 Short WB Tough Armor Rear Bumper for Trail Finder 2 Short WB Leaf Spring Helper for Trail Finder 2 Short WB Yota II Steering Links for Trail Finder 2 Short WB Scale Steel Punisher Shaft (3.03"-3.94"/77mm-100mm) Super Scale 70mm White Shocks with Internal Springs T-Case and Lower 4 Link Mount for G2 and TF2 SWB Chassis Fuel Cell Radio Box R3 Scale Single Speed Transmission
Z-S0678 Z-U0024	Electronics Top Plate W/Servo Mounts for Trail Finder 2 Hammer Transfer Case (1.47/1)
Z-S0047	Leaf Spring Shackles & Mounts Kit
Z-A0080 Z-A0081 Z-W0129	Yota II Ultimate Scale Cast Axle (Front) Yota II Ultimate Scale Cast Axle (Rear) 5 Lug Wagon 1.9 Steel Stamped Bead Lock Wheels
Z-T0051 Z-S0398 Z-S0401 Z-B0016	Mud Thrashers 1.9 Scale Tires M3 Mini Plastic Rod End (20x) M3 Offset Short Plastic Rod End (20x) Silver Steel Body Clips 1.21mm

Tamiya Body Part Number

V-TAM9335171	Tamiya Jeep Wrangler Body
V-TAM9005439	Tamiya Wrangler H/J Parts Light buckets/Mirrors
V-TAM9115239	Tamiya Wrangler M Parts
V-TAM9115062	Tamiya Wrangler K Parts Light lenses
Z-B0012	Clear Lexan Windshield for Tamiya Jeep Wrangler Body

Optional Parts

Z-S1053	4 Link Kit For Trail Finder 2 Short WB Rear Axle
Z-S0734	1.9" 5 Lug Steel Wheel Hex Hub
Z-S0532	1.9 5 Lug Steel Wheel Hex Hub With Brake Rotor
Z-S0175	Scale Rear Hubs
Z-S0196	Scale Aisin/Yota Style Hubs
Z-S0823	Yota2 XVD
Z-D0035	King Off-Road Scale Dual Spring Shocks (80mm)
Z-U0029	Triton Transfer Case (1:1 ratio)





Optional Body Parts

VVV-C0031	Metal Hinge Set for Tamiya CC01 Wrangler
VVV-C0025	Hood Grill for Tamiya CC01 Wrangler
VVV-C0018	Metal Grill for Tamiya CC01 Jeep Wrangler
VVV-C0062	Rear Detailed Lens for Tamiya CC01 Wrangler
VVV-C0030	Rear Clear Lens Tamiya CC01 Wrangler
VVV-C0065	Rear Diamond Plates Corner Set for Tamiya CC01
	Wrangler (Silver)
VVV-C0063	Rear Diamond Plates Corner Set for Tamiya CC01
	Wrangler (Black)
VVV-C0061	Front Lens for Tamiya CC01 Wrangler
VVV-C0060	Metal Logo for Tamiya CC01 Wrangler
VVV-C0064	Rear Taillight Grill for Tamiya CC01 Wrangler

Electronics

Motor (35t, 45t, or 55t)

Electronic Speed Controller "ESC" (Z-E0007)

Radio and Receiver (3 channel or more) (3 Channel Z-R0009,)

1x Standard Size Servo (Z-E0035)

Battery (Consult your "ESC" manual) 6 Cell NIMH Or comparable Lipo battery

Charger (Consult your battery Guide)



Mailing Address:

RC4WD 351 California Street, Suite 930 San Francisco CA 94104 USA

Web: rc4wd.com

Email: support@rc4wd.com

