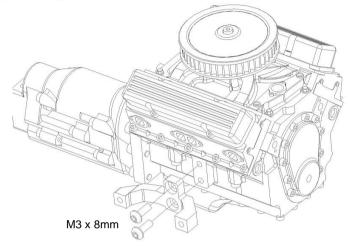
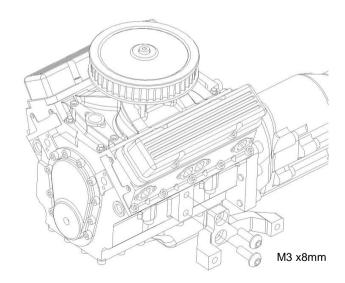
# **TF2 & V8 Engine Fitting Instructions**

**Note**: The TF2 chassis will need to be disassembled with the R3 transmission removed before starting.

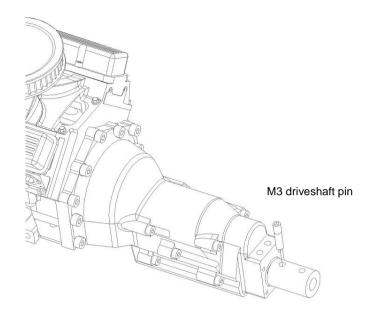
### 1 Attach mounts



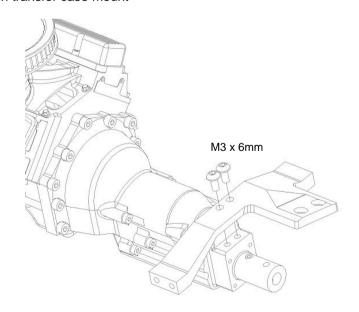
2



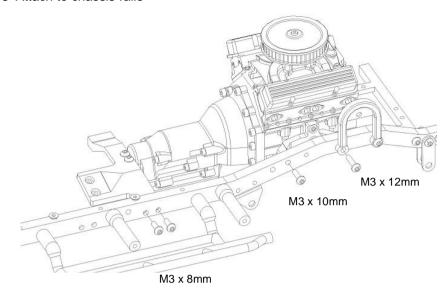
## 3 Fit Transfer case coupling



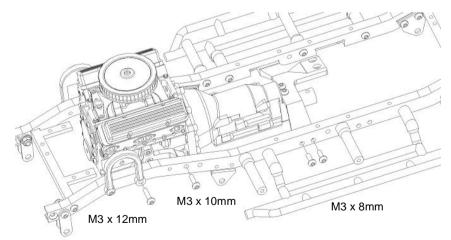
### 4 Attach transfer case mount



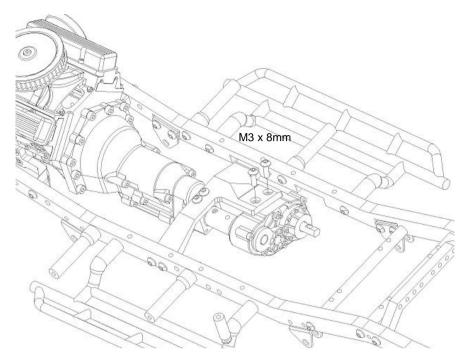
### 5 Attach to chassis rails



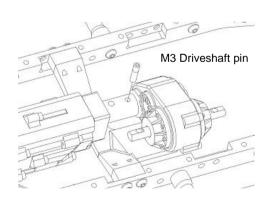
6



## 7 Fit transfer case



8



RC4WD.com 3 TF2 & V8 RC4WD.com 4 TF2 & V8